

NOTES:

DETAILS ARE FOR STRUCTURAL INSTALLATION DETAILS ARE FOR STRUCTURAL INSTALLATION PURPOSES ONLY. ALL OTHER DETAILS ARE TO BE REFERENCED TO THE ARCHITECTURAL DRAWINGS AND ENVELOPE DETAILS. CASCADIA WINDOWS & DOORS NEITHER APPROVES NOR DISAPPROVES THE ENVELOPE DETAILS OR STRUCTURE OF THE BUILDING.

INSTALLERS TO ENSURE THAT WINDOWS & DOORS ARE INSTALLED LEVEL, PLUMB & SOLIABLE WITH ALL APPROPRIATE EASTENING.


SQUARE WITH ALL APPROPRIATE FASTENING & SHIMMING.

• REFER TO BUILDING ENVELOPE DETAILS FOR

REFER TO BUILDING ENVELOPE DETAILS FOR MEMBRANING, SEQUENCING, FINISHING & SEALING INSTRUCTIONS.

BACKER RODS BEHIND SEALANT BEADS IN GLAZING POCKET ARE A DISCRETIONARY COMPONENT AND ARE REQUIRED ONLY WHEN GAP BETWEEN GLASS AND WINDOW FRAME EXCEEDS APPROXIMATELY 1/8".

SEE ADDITIONAL COUPLING INSTRUCTIONS WHEN COUPLING IS REQUIRED.



### **CASCADIA** WINDOWS LTD.

#101-5350 275TH STREET LANGLEY, BC CANADA V4W 0C 604-857-4600

#### LEGEND

- XA1 #10 X 1 1/2" STAINLESS STEEL SELF DRILLING SCREWS @ 6"O.C. OR AS NOTED. BY OTHERS
- XA2) #10 X 3/4" STAINLESS STEEL SELF DRILLING SCREWS @6"O.C. BY OTHERS
- B1 EXTRUDED ALUMINUM
  UNIVERSAL ANCHOR CLIP
  BY CASCADIA. SPACING
  PER ATTACHED GUIDE.
- B2 CONTINUOUS ALUMINUM SILL ANGLE & COVER CAP BY CASCADIA
- B3 EXTRUDED ALUMINUM FLASHING ATTACHMENT ANGLE BY CASCADIA.
- SEALANT BEAD BETWEEN
  MEMBRANE AND FRAME
  BY OTHERS
- C2 ROD & SEALANT BY
- SEALANT BEAD BY
- XD1) PVC SHIMS -8"O.C. & UNDER EACH VERTICAL. BY OTHERS
- X1 METAL FLASHING BY OTHERS
- X2 INTERIOR FINISHES BY OTHERS

PROJECT TITLE:

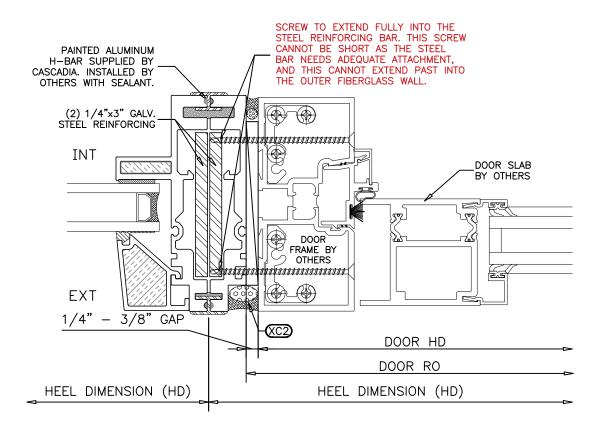
# **UNIVERSAL & ALUMINUM** DOOR INSERTS

ISSUE	DESCRIPTION	DATE
1	1ST SUBMITTAL	NOV.13/
$\vdash$		
$\vdash$		
$\vdash$		
DRAV TITLE		
Ιıν	STALLATION	

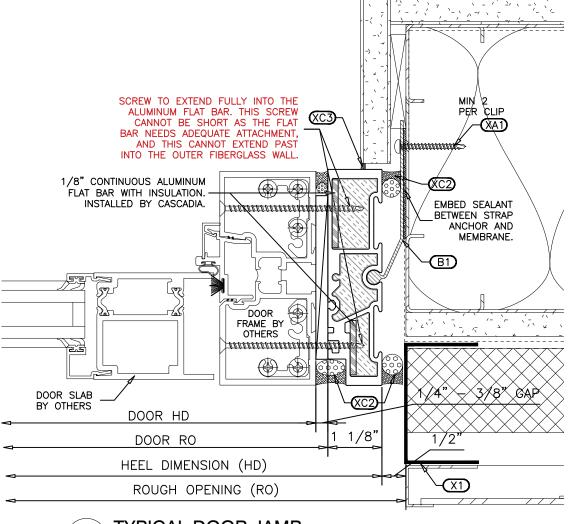
**DETAILS** 

5.

RAWING NO. E: NOV. 13/2020







TYPICAL DOOR JAMB EXT. GLAZED UNIVERSAL - INSERT BY OTHERS

> NOTES:
>
> DETAILS ARE FOR STRUCTURAL INSTALLATION PURPOSES ONLY. ALL OTHER DETAILS ARE TO BE REFERENCED TO THE ARCHITECTURAL DRAWINGS AND ENVELOPE DETAILS, CASCADIA DRAWINGS AND ENVELOPE DETAILS. CASCADIA WINDOWS & DOORS NEITHER APPROVES NOR DISAPPROVES THE ENVELOPE DETAILS OR STRUCTURE OF THE BUILDING.
>
> INSTALLERS TO ENSURE THAT WINDOWS & DOORS ARE INSTALLED LEVEL, PLUMB &


SQUARE WITH ALL APPROPRIATE FASTENING & SHIMMING.

• REFER TO BUILDING ENVELOPE DETAILS FOR MEMBRANING, SEQUENCING, FINISHING &
SEALING INSTRUCTIONS.

BACKER RODS BEHIND SEALANT BEADS IN

BACKER RODS BEHIND SEALANT BEADS IN GLAZING POCKET ARE A DISCRETIONARY COMPONENT AND ARE REQUIRED ONLY WHEN GAP BETWEEN GLASS AND WINDOW FRAME EXCEEDS APPROXIMATELY 1/8".

SEE ADDITIONAL COUPLING INSTRUCTIONS WHEN COUPLING IS REQUIRED.



### **CASCADIA** WINDOWS LTD.

#101-5350 275TH STREET LANGLEY, BC CANADA V4W 0C 604-857-4600

#### LEGEND

- XA1 #10 X 1 1/2" STAINLESS STEEL SELF DRILLING SCREWS @ 6"O.C. OR AS NOTED. BY OTHERS
- XA2) #10 X 3/4" STAINLESS STEEL SELF DRILLING SCREWS @6"O.C. BY OTHERS
- B1 EXTRUDED ALUMINUM UNIVERSAL ANCHOR CLIP BY CASCADIA. SPACING PER ATTACHED GUIDE.
- B2 CONTINUOUS ALUMINUM SILL ANGLE & COVER CAP BY CASCADIA
- B3 EXTRUDED ALUMINUM FLASHING ATTACHMENT ANGLE BY CASCADIA.
- SEALANT BEAD BETWEEN
  MEMBRANE AND FRAME
  BY OTHERS
- C2 ROD & SEALANT BY
- SEALANT BEAD BY
- PVC SHIMS

  -8"O.C. & UNDER EACH
  VERTICAL. BY OTHERS
- X1 METAL FLASHING BY OTHERS
- X2 INTERIOR FINISHES BY OTHERS

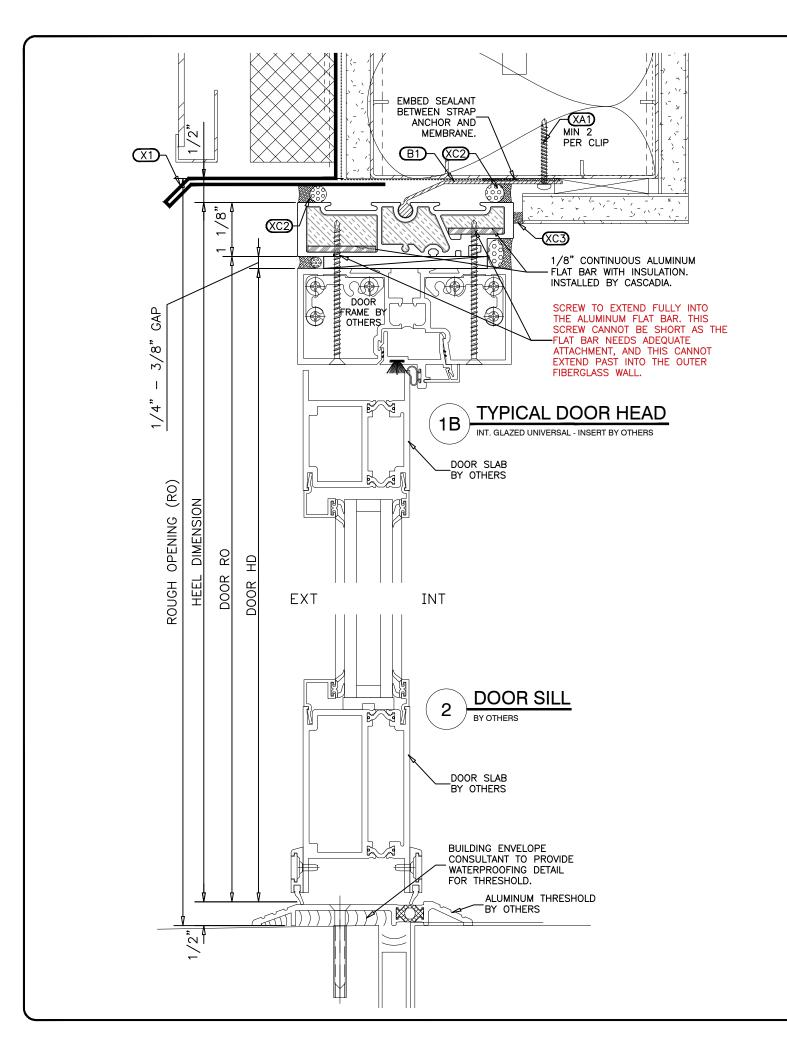
PROJECT TITLE:

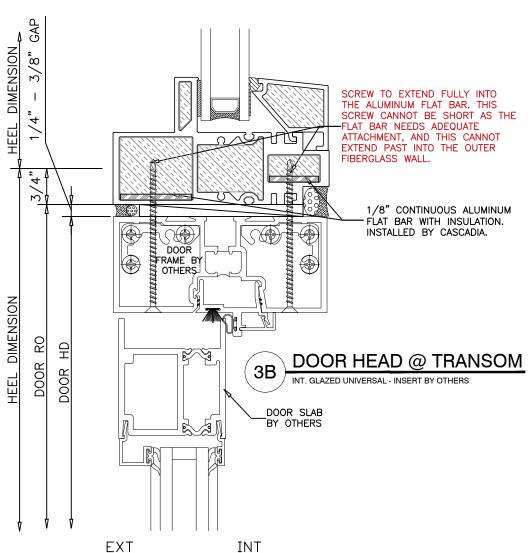
# **UNIVERSAL & ALUMINUM** DOOR INSERTS

SSUE	DESCRIPTION	DATE
1	1ST SUBMITTAL	NOV.13/
ORAV	VING ::	

**INSTALLATION DETAILS** 

RAWING NO.: TE: NOV. 13/2020 5.2





CASCADIA WINDOWS LTD.

CASCADIA WINDOWS

#101-5350 275TH STREET LANGLEY, BC CANADA V4W 0C 604-857-4600

#### LEGEND

- XA1) #10 X 1 1/2" STAINLESS STEEL SELF DRILLING SCREWS @ 6"O.C. OR AS NOTED. BY OTHERS
- #10 X 3/4" STAINLESS STEEL SELF DRILLING SCREWS @6"O.C. BY OTHERS
- B1 EXTRUDED ALUMINUM UNIVERSAL ANCHOR CLIP BY CASCADIA. SPACING PER ATTACHED GUIDE.
- B2 CONTINUOUS ALUMINUM SILL ANGLE & COVER CAP BY CASCADIA
- B3 EXTRUDED ALUMINUM FLASHING ATTACHMENT ANGLE BY CASCADIA.
- SEALANT BEAD BETWEEN
  MEMBRANE AND FRAME
  BY OTHERS
- ROD & SEALANT BY
- SEALANT BEAD BY
- PVC SHIMS

  -8"O.C. & UNDER EACH
  VERTICAL. BY OTHERS
- X1 METAL FLASHING BY OTHERS
- X2 INTERIOR FINISHES BY

PROJECT TITLE:

NOTES:

DETAILS ARE FOR STRUCTURAL INSTALLATION

DETAILS ARE FOR STRUCTURAL INSTALLATION PURPOSES ONLY. ALL OTHER DETAILS ARE TO BE REFERENCED TO THE ARCHITECTURAL DRAWINGS AND ENVELOPE DETAILS. CASCADIA WINDOWS & DOORS NEITHER APPROVES NOR DISAPPROVES THE ENVELOPE DETAILS OR STRUCTURE OF THE BUILDING.

INSTALLERS TO ENSURE THAT WINDOWS & DOORS ARE INSTALLED LEVEL, PLUMB & SOLIABLE WITH ALL APPROPRIATE EASTENING.

SQUARE WITH ALL APPROPRIATE FASTENING & SHIMMING.

• REFER TO BUILDING ENVELOPE DETAILS FOR

REFER TO BUILDING ENVELOPE DETAILS FOR MEMBRANING, SEQUENCING, FINISHING & SEALING INSTRUCTIONS.

BACKER RODS BEHIND SEALANT BEADS IN GLAZING POCKET ARE A DISCRETIONARY COMPONENT AND ARE REQUIRED ONLY WHEN GAP BETWEEN GLASS AND WINDOW FRAME EXCEEDS APPROXIMATELY 1/8".

SEE ADDITIONAL COUPLING INSTRUCTIONS WHEN COUPLING IS REQUIRED.

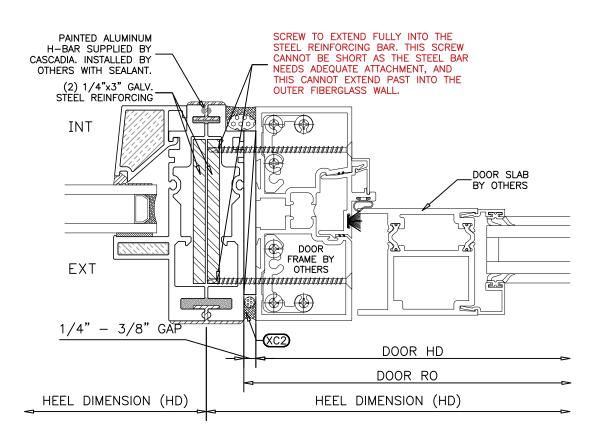
# UNIVERSAL & ALUMINUM DOOR INSERTS

ISSUE		DATE
1	1ST SUBMITTAL	NOV.13/20
DRAV		•

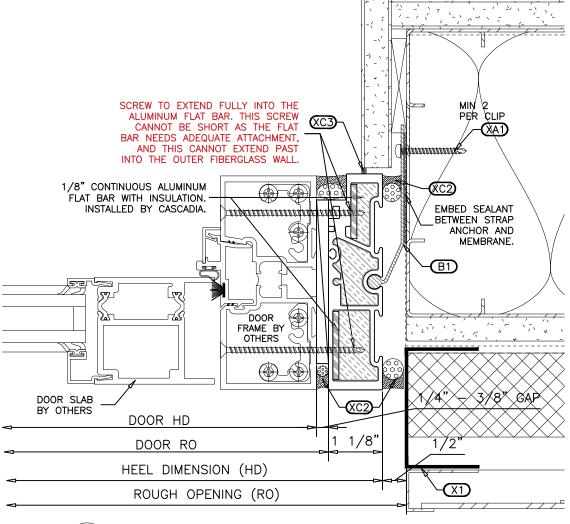
INSTALLATION DETAILS

DATE: NOV. 13/2020
DRAWN BY: RZ
PROJECT #: XXXX

DRAWING NO.: 5.3







TYPICAL DOOR JAMB INT. GLAZED UNIVERSAL - INSERT BY OTHERS


> NOTES:
>
> DETAILS ARE FOR STRUCTURAL INSTALLATION PURPOSES ONLY. ALL OTHER DETAILS ARE TO BE REFERENCED TO THE ARCHITECTURAL DRAWINGS AND ENVELOPE DETAILS, CASCADIA DRAWINGS AND ENVELOPE DETAILS. CASCADIA WINDOWS & DOORS NEITHER APPROVES NOR DISAPPROVES THE ENVELOPE DETAILS OR STRUCTURE OF THE BUILDING.
>
> INSTALLERS TO ENSURE THAT WINDOWS & DOORS ARE INSTALLED LEVEL, PLUMB &

- SQUARE WITH ALL APPROPRIATE FASTENING & SHIMMING.

   REFER TO BUILDING ENVELOPE DETAILS FOR MEMBRANING, SEQUENCING, FINISHING &
  SEALING INSTRUCTIONS.

  BACKER RODS BEHIND SEALANT BEADS IN
- BACKER RODS BEHIND SEALANT BEADS IN GLAZING POCKET ARE A DISCRETIONARY COMPONENT AND ARE REQUIRED ONLY WHEN GAP BETWEEN GLASS AND WINDOW FRAME EXCEEDS APPROXIMATELY 1/8".

  SEE ADDITIONAL COUPLING INSTRUCTIONS WHEN COUPLING IS REQUIRED.



### **CASCADIA** WINDOWS LTD.

#101-5350 275TH STREET LANGLEY, BC CANADA V4W 0C 604-857-4600

#### LEGEND

- XA1 #10 X 1 1/2" STAINLESS STEEL SELF DRILLING SCREWS @ 6"O.C. OR AS NOTED. BY OTHERS
- XA2) #10 X 3/4" STAINLESS STEEL SELF DRILLING SCREWS @6"O.C. BY OTHERS
- B1 EXTRUDED ALUMINUM
  UNIVERSAL ANCHOR CLIP
  BY CASCADIA. SPACING
  PER ATTACHED GUIDE.
- B2 CONTINUOUS ALUMINUM SILL ANGLE & COVER CAP BY CASCADIA
- B3 EXTRUDED ALUMINUM FLASHING ATTACHMENT ANGLE BY CASCADIA.
- SEALANT BEAD BETWEEN
  MEMBRANE AND FRAME
  BY OTHERS
- C2 ROD & SEALANT BY
- SEALANT BEAD BY
- PVC SHIMS

  -8"O.C. & UNDER EACH
  VERTICAL. BY OTHERS
- X1 METAL FLASHING BY OTHERS
- X2 INTERIOR FINISHES BY OTHERS

PROJECT TITLE:

# **UNIVERSAL & ALUMINUM** DOOR INSERTS

ISSUE	DESCRIPTION	DAT
1	1ST SUBMITTAL	NOV.13
DRAV		

**INSTALLATION DETAILS** 

RAWING NO.: TE: NOV. 13/2020 5.4